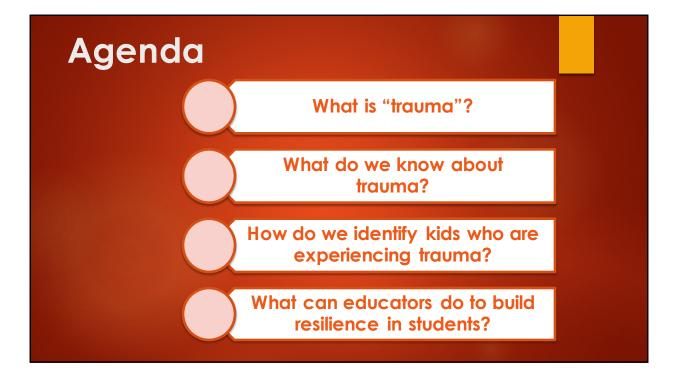
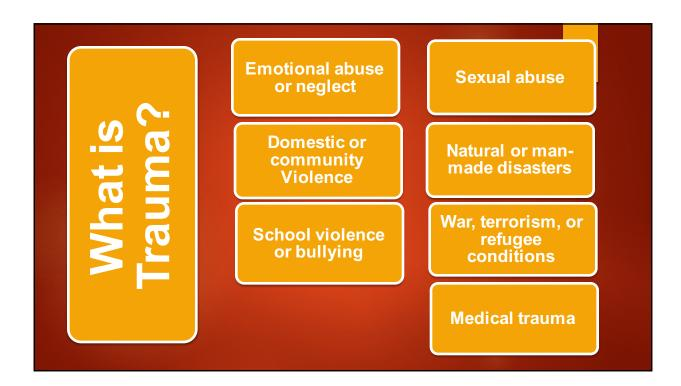

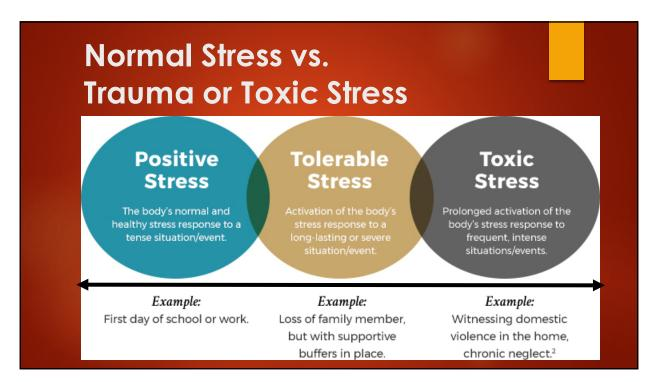
Trauma-Informed Classrooms

ELISABETH KANE M.A., PLMHP, NICOLE BRICKO M.A., NATALIE HOFF M.A., PLMHP, & REECE PETERSON PHD













Group Trauma



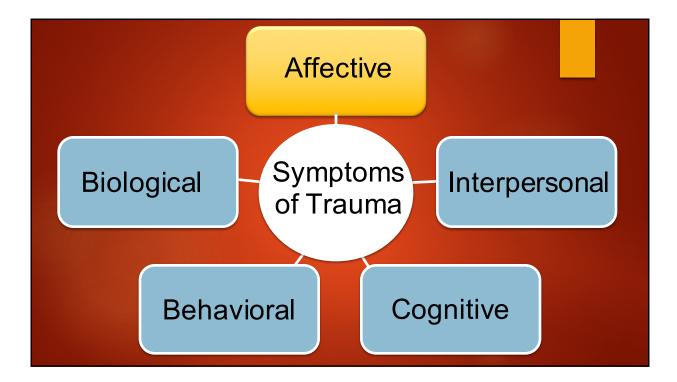
Cumulative Trauma

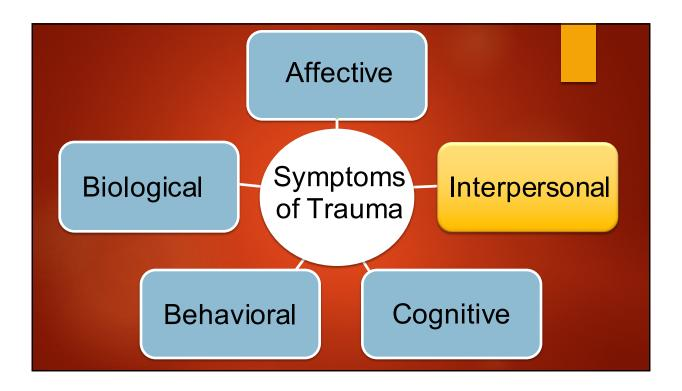


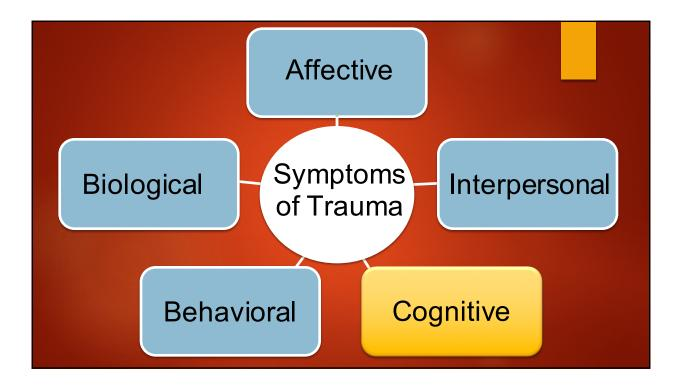
Acute Trauma

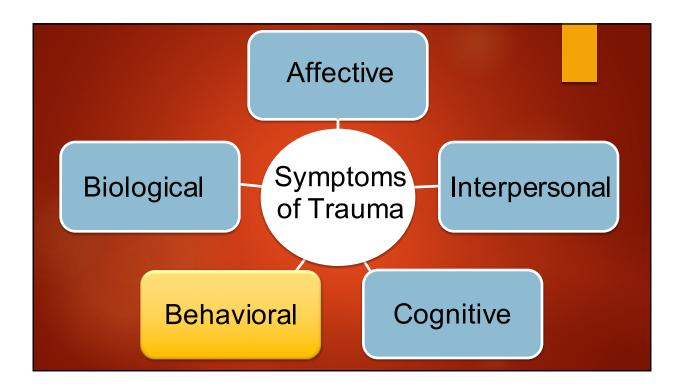


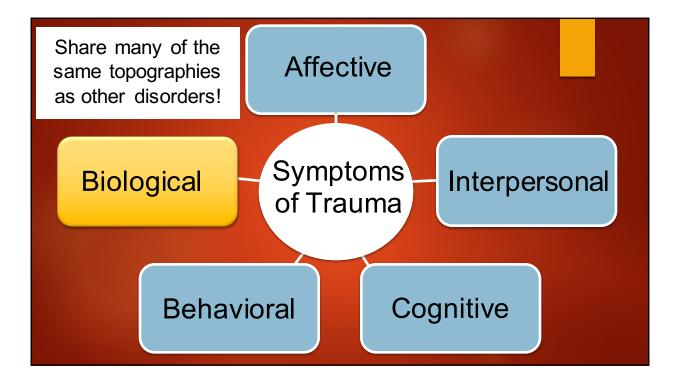
Trauma Symptoms and Trajectories





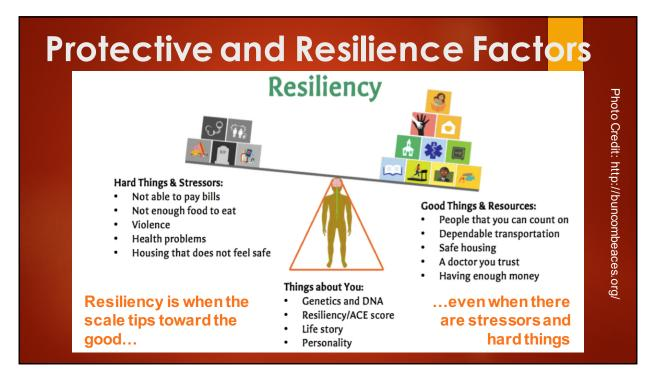


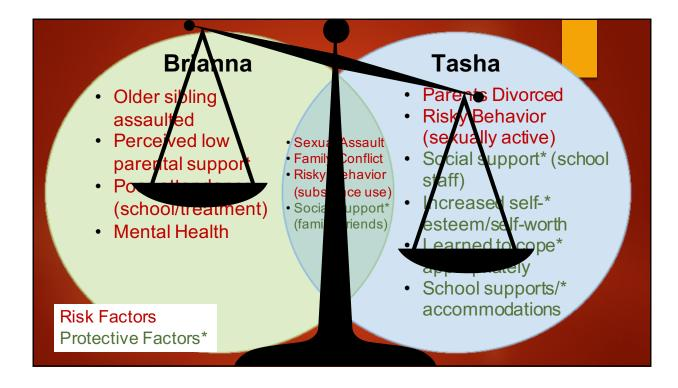




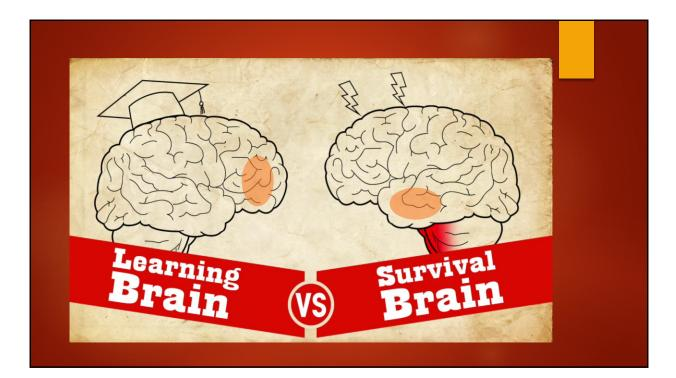


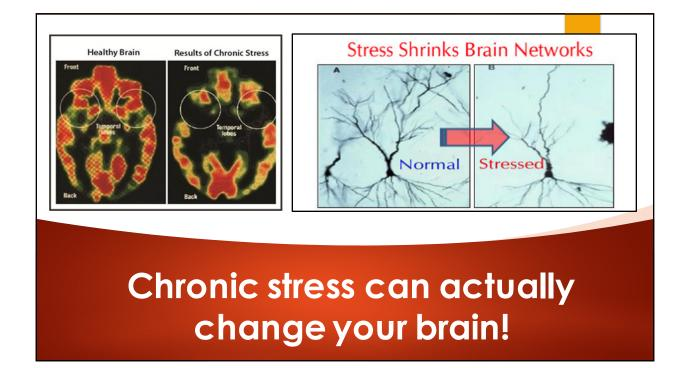




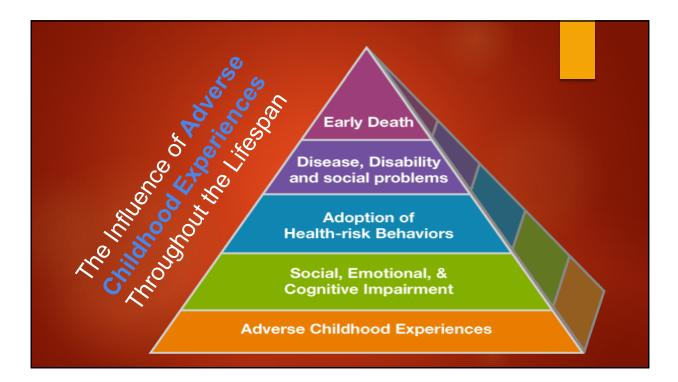


What do we know about Trauma?











How do we identify children who have experienced trauma?

Examples of what to look for

Abrupt changes in affective, behavioral, cognitive, or interpersonal functioning

- Withdrawal from peers
- Decline in school performance
- Frequent physical complaints
- Threats of harm
- Repeated nightmares
- Regression in behaviors
- Sleeping and eating disturbances

Screening

- Trauma screening may be included in schoolwide behavior screening procedures
- Considerations?Cautions?






Develop a Framework for understanding trauma related behavior - <u>A Trauma Lens</u>!

Framework: Trauma Lens

- Consider trauma in the "why" of student behavior
- Therapeutic versus punitive approach



Feelings, thoughts, triggers, physiological arousal

Behavior

Provide support to change behavior rather than punishment

Strategy 1: Universal Supports

- Promote Positive School Climate
- Increase Resilience
- A learning environment where kids feel safe, secure, & supported is #1 priority





Strategy 2: Consistency

- Visual schedules and routines
- Set clear and consistent expectations

Consistency





Strategy 3: Choices

 Give students choices throughout day
 Avoid power struggles




Strategy 4: Model Appropriate Behavior

- Model problem-solving
- Model frustration management
- Model time management, etc.



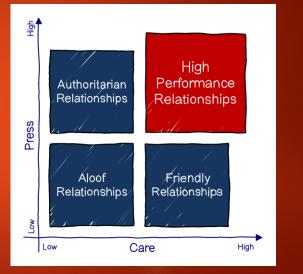
Strategy 5: **Teach**Social/Emotional Skills


- Include Social
 Emotional Learning in the classroom
- Teach self awareness, coping, and relaxation skills



Strategy 6: Build Relationships

- Talk with the student
- Seek out opportunities to make the student feel important








Strategy 7: Identify Triggers

- Functional thinking
- Anticipate, accommodate, and adapt
- Teach replacement behavior



Strategy 8: **Utilize Community Resources**



Identify and connect with community resources Connect kids and families to local resources

Examples Revisited

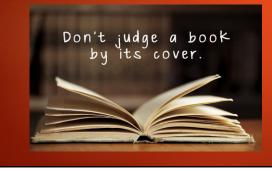
Control of the solution of the





Summary

Develop a Framework for interpreting student behavior -**A Trauma Lens**



Employ Strategies

- Universal Supports
- Consistency
- Provide Students Choices
- Model Appropriate Behavior
- Teach Social Emotional Skills
- Build Relationships
- Identify Triggers
- Utilize Community Resources

Building & Sustaining Student Engagement

Thank You!

Visit-<u>k12engagement.unl.edu</u> Elisabeth Kane elisabethjkane@gmail.com Nicole Bricko nicole.bricko@gmail.com Natalie Hoff nataliehoff03@gmail.com Reece Peterson rpeterson1@unl.edu